


### 2014/15

## BUDGET

IN BRIEF

### INTRODUCTION TO THE ANNUAL BUDGET

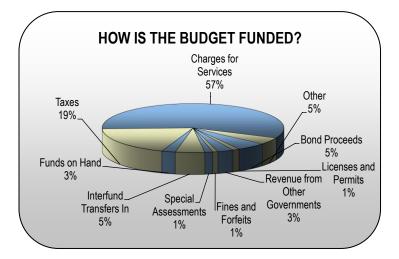
The City of Riverside's annual budget is a key communication tool, which illustrates to the public the City's strategic direction, sources of funding, and types of expenditures. This document seeks to distill the budget document into a useful set of tables, charts, and diagrams for the use of the general public. The City's total combined annual budget for fiscal year 2014/15 is \$916,600,349.

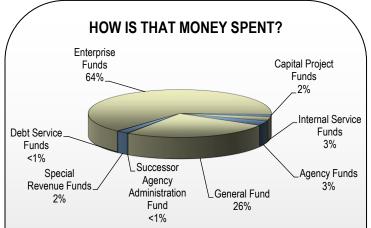


### CITY COUNCIL STRATEGIC GOALS

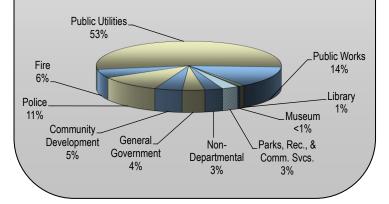
The Budget is linked to the City Council's Strategic Goals, developed in 2004 and amended in 2008 and 2009. These goals are at the heart of what our community expects from its local government. In turn, these goals are woven throughout the fiscal year 2014/15 Annual Budget, which allocates the resources necessary to achieve our shared vision. The City Council's Strategic Goals are:

- Economic Development
- Environmental Leadership
- Transportation
- Livable Communities and Neighborhoods
- Arts and Innovation





It may be helpful to think of the different City funds as multiple "business enterprises". Just as businesses vary by size and revenue, so too do the various City funds. There is a tendency to equate the City's General Fund with the City's financial status as a whole, but it is important to remember that the General Fund is just one of many funds, or places of City business.



### WHAT IS THE GENERAL FUND?

The General Fund provides core City services including police, fire, parks, recreation, libraries, and street maintenance. Riverside Public Utilities, the Riverside Airport, and other "business enterprises" of the City with their own distinct revenue sources are accounted for in other Funds. The General Fund is primarily supported by tax revenues, fees, and charges that are collected within the City of Riverside. Therefore, most core City services are budgeted in the General Fund; and it is here that you can see the greatest impact that your tax dollars and fees paid to the City have on providing services to the citizens of the City of Riverside.

The fiscal year 2014/15 General Fund budget totals \$240 million. This amount also takes into account something called "Managed Savings", which is the estimated portion of the budget that will not be realized as actual expenditures. The fiscal year 2014/15 budget proposes to balance revenues and expenditures through the use of General Fund reserves while continuing to maintain a reserve balance of approximately \$36 million, in excess of the target of 15% of General Fund expenditures.

# For every \$1.00 can of soda sold within the City of Riverside... a penny of the sales tax flows to the City of Riverside.

truck with the resulting sales tax revenue.

YOUR TAX DOLLARS AT WORK

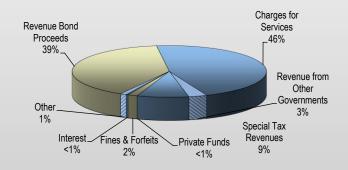
### **GENERAL FUND REVENUES AND EXPENDITURES General Fund Revenues** Sales & Use Taxes 55,961,000 **Property Taxes** 53,112,173 28,153,000 **Utilities Users Tax** Charges for Services 17.575.434 Other Taxes 10,804,000 Licenses and Permits 8,421,200 Fines and Forfeits 5,005,800 Special Assessments 4,570,430 Revenue from Other Governments 1,418,400 Other 9,622,863 Interfund Transfers In 45.412.500 240,056,800 Total **General Fund Expenditures** 100,160,494 Police Fire 52,088,055 Non-Departmental 29.034.510 Parks. Recreation. & Community Services 20.672.404 Public Works 17,831,998 12,308,895 Community Development Library 8.243.509 Museum 3,605,232 General Government 2,420,841 Less: Managed Savings (6,309,138)240,056,800 Total Property Tax. 34% **Utilities Users** Tax Sales & Use Tax 19% 38% Property Transfer Tax Transient 2% **Public Safety** Occupancy Tax Franchises 1/2% Sales Tax 3% 3% 1% Taxes 62% Licenses and Permits 3% Revenue from Other Governments Interfund Charges for Transfers In Services Other 19% Special\_ Fines and Assessments Forfeits 2% 2% Fire Police. Non-41% .Departmental 12% General Government Public Works 1% Parks, Rec., & Community Museum Library Comm. Svcs. Development 8% 5%

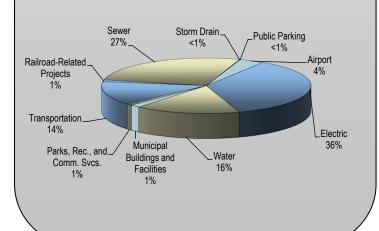
year within the City of Riverside...

### **CIP REVENUES AND EXPENDITURES**

Five Year CIP Revenues	
Revenue Bond Proceeds	359,308,000
Charges for Services	416,497,981
Revenue from Other Governments	27,502,150
Special Tax Revenues	77,837,984
Interest	3,138,712
Fines & Forfeits	14,500,000
Private Funds	80,000
Other	9,457,335
Less: Amounts not Available for Current CIP	(403,067,015)
	505 255 147

Five Year CIP Expenditures	
Sewer	135,366,500
Electric	180,731,000
Water	82,053,000
Transportation	69,408,350
Railroad-Related Projects	5,076,400
Airport	19,465,000
Municipal Buildings and Facilities	7,668,519
Parks, Recreation, and Community Services	4,986,378
Storm Drain	500,000
Public Parking	-
	505,255,147





### WHAT IS THE CIP?

The City's Capital Improvement Program (CIP) is a plan for the renovation, expansion, and repair of existing City facilities such as roads, bridges, government buildings, and parks and proposes new projects that will improve the quality of life for the citizens of the City. The CIP projects available funding over a five-year period. The highest priority projects are constructed first. Lower priority projects that have been identified but for which no current funding exists are categorizes as unfunded.

The fiscal year 2014/15 funded CIP totals \$505.2 million, with an additional \$455.8 million remaining unfunded. The unfunded CIP is primarily used to catalog longer-term projects for which funding will be identified in the future. At the end of the five-year period outlined in the CIP, the City will see new or remodeled police and fire facilities, several new parks, an expanded Convention Center, additional railroad grade separations, and numerous other improvements. This is all in addition to the routine rehabilitation of streets, sewers, and other facilities that are always part of the CIP.

### THE CIP AND THE ANNUAL BUDGET

The CIP is developed separately from the City's annual budget in order to reap the benefits of focused attention paid to long-term planning for capital projects. The approval of the CIP does not signal appropriation of funds but rather serves as a planning instrument for budgeting and infrastructure development. Appropriations for capital projects are made when the City Council approves the annual budget for the City.

The first year's program in the CIP contains projects that are included in the proposed budget for fiscal year 2014/15. The remaining four years reflect staff's recommended priorities for the future and are reviewed and revised annually by the City Council.

### **CITY PROFILE** Population 314,034 Area in Square Miles 81.51 **Number of Fire Stations** 14 Number of Police Stations & Storefronts 5 Number of Sworn Police Officers 372 Number of Libraries 8 Number of Parks 59 **Number of Electric Meters** 108,015 Number of Water Meters 64,659

## CITY COUNCIL WARDS

### CITYWIDE ORGANIZATIONAL CHART Citizens of Riverside **Mayor & City Council** Andy Melendrez Ward 2 Mike Gardner Rusty Bailey Mike Soubirous Ward 3 Chris Mac Arthur Ward 5 City Manager City Clerk **City Attorney** Assistant City Manager Assistant City Manager **Finance Department Public Works Department General Services Department Human Resources Department** Police Department Community Development Department Riverside Public Library Fire Department Innovation & Technology Department Riverside Metropolitan Museum **Riverside Public Utilities** Parks, Rec., and Community Svcs.



3900 Main Street Riverside, CA 92522

(951) 826-5311

www.riversideca.gov callcenter@riversideca.gov

